

email: info@riverside-furniture.com

Myra Dining Room Assembly Instructions

Made in Viet Nam

Warning:

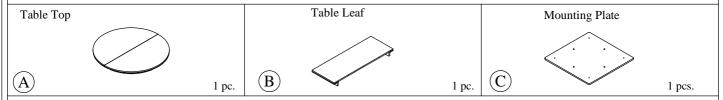
- Be sure to check all packing material carefully for small parts, which may have come loose inside the carton during shipment.
- To prevent possible scratches and damage, this furniture **MUST BE ASSEMBLED BY TWO PEOPLE** on a soft surface such as a blanket or carpet.

Important Use Information: We recommend using coasters, placemats and trivets when placing hot or cold containers on this item. It is also recommended to quickly cleanup any spills to minimize exposure to moisture. Doing so will prolong the life and look of the item for many years.



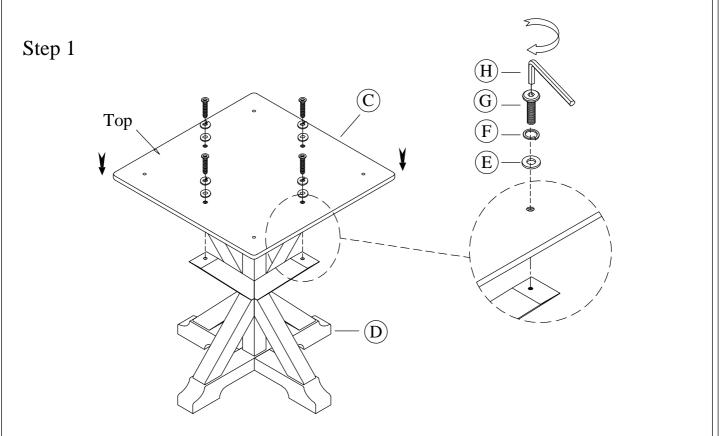
#59550 Round Dining Table-Top #59357 Round Dining Table Base

Components packed with the # 59550 Top



Components & Hardware packed with the # 59357 Base





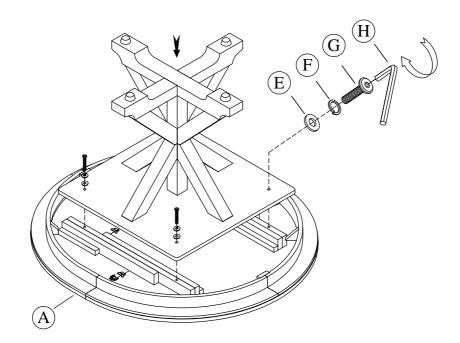
email: <u>info@riverside-furniture.com</u>

Myra Dining Room Assembly Instructions

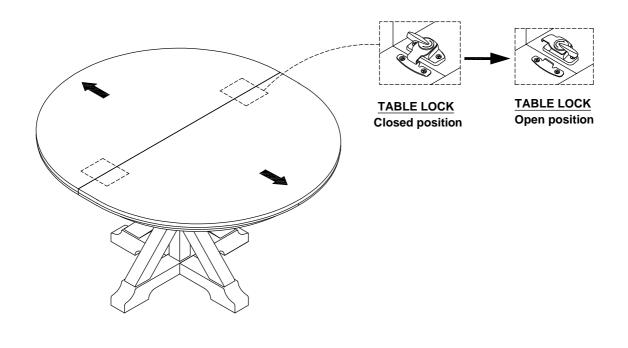
Made in Viet Nam

59550 Round Dining Table - Top 59357 Round Dining Table - Base

Step 2:



Step 3:





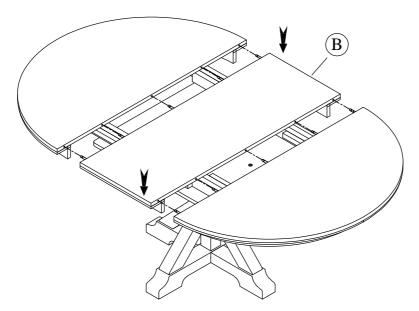
email: <u>info@riverside-furniture.com</u>

Myra Dining Room Assembly Instructions

Made in Viet Nam

59550 Round Dining Table - Top 59357 Round Dining Table - Base

STEP 4:



STEP 5:

